



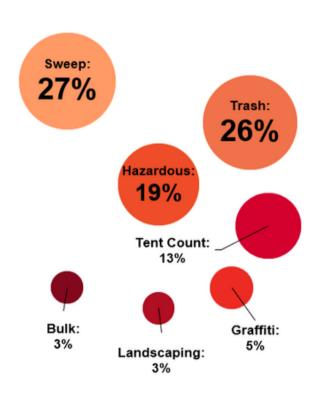
February 2022

# 73,600

# Total pounds of garbage removed

February's trash haul represents a -8.8% change from January 2021.





## 19,903

### Total cleaning tasks completed

	5,519	Sweep:	26.9%
	5,280	Trash:	25.7%
•	3,987	Hazardous:	19.4%
•	2,577	Tent Count:	12.5%
	1,096	Graffiti:	5.3%
	629	Bulk:	3.1%
	618	Landscaping:	3.0%
	197	Other	4.1%

On average, Sweeping Tasks were completed in 19 minutes and Trash Bags were filled and picked up in 70 minutes

#### Employee of the Month - February 2022





#### **Todd Lewis**

Please join us in congratulating Todd Lewis, our Employee of the Month for February 2022! Todd is relatively new to SOMA West CBD, joining the team in late 2021. He joined us with glowing recommendations from his previous employer, and in his brief time in the neighborhood, he has done more than enough to prove those recommendations accurate!

Todd mainly covers Zone 3, bounded by 8th and 10th Streets and between Folsom and Mission Streets. This heavily trafficked part of the district sees a lot of action, but he always rises to the occasion. Todd is also often the first to volunteer in other areas when needed. Todd also happens to be expecting a baby any day now! We are so grateful to Todd for working hard to improve cleanliness and safety in SOMA West.






#### Monthly Task Map




#### **District Sweeping**












**District Sweeping** 





**Bulk Collection** 





**District Sweeping** 





**Bulk Collection** 



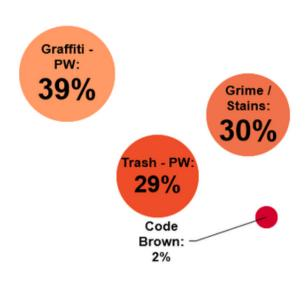


Graffiti





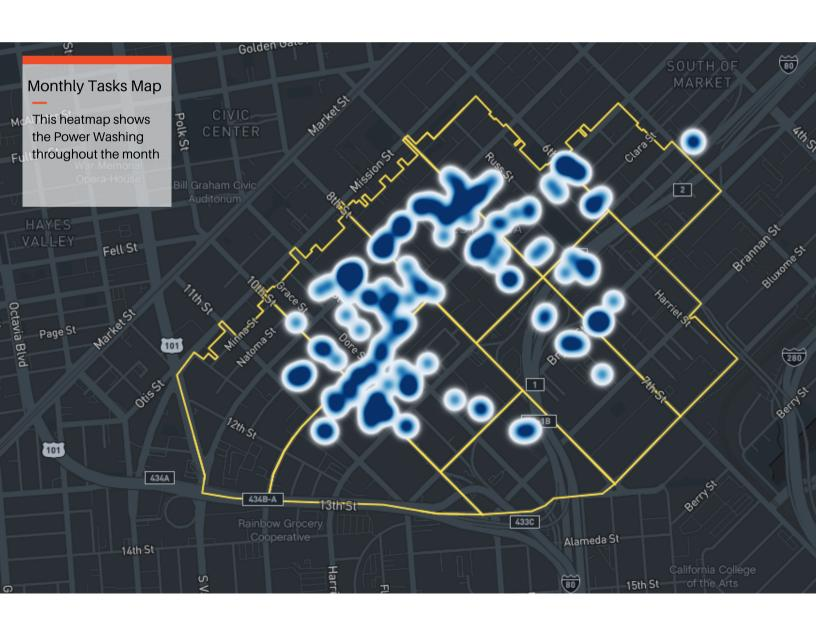




### 185

### Total Power Washing Tasks completed

• 7	2 Gra	ffiti - PW 39%	6
• 5	5 Grir	ne / Stains 30%	6
• 5	4 Tras	sh - PW 29%	6
•	4 Cod	le Brown 2%	6



99

## Total outreach cases addressed



#### Monthly Encampment Map

Here, we're highlighting encampment counts and trends throughout the district.



