Monthly Operations Report



February 2024





58,975 Total pounds of garbage removed

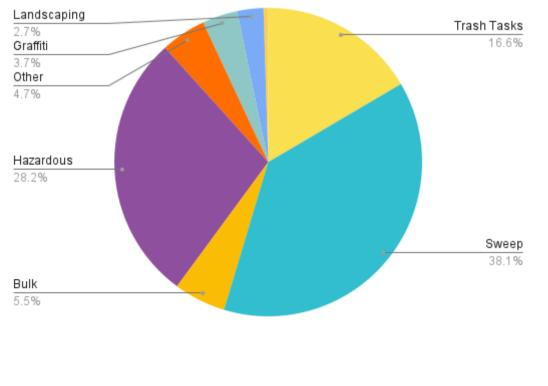
Trash haul represents a **2%** increase from January 2024*

*Does not include bulk tasks: See page three for Bulk task numbers

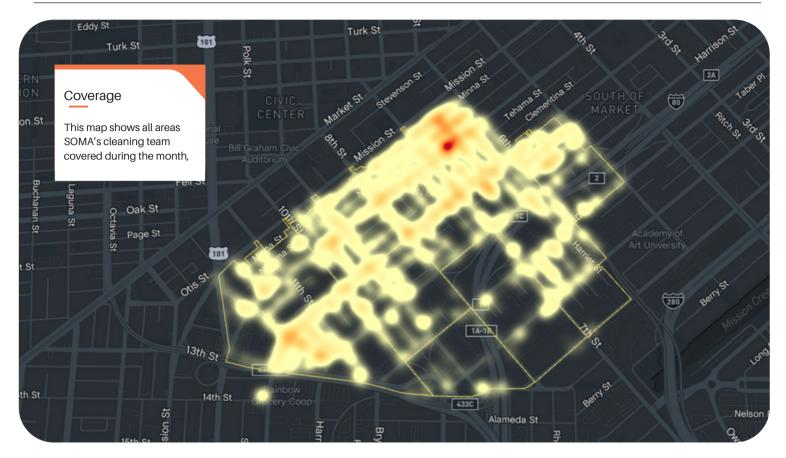


13,520 Total cleaning tasks completed

•	5,149 Sweeping Tasks	38.1%
•	3,812 Hazardous Tasks	28.2%
•	2,238 Trash tasks	16.6%
•	502 Graffiti Tasks	3.7%
•	739 Bulk Removal	5.5%
•	371 Landscaping Tasks	2.7%
•	65 Pressure Washer	0.5%
•	641 Other	4.7%
	79 Big Belly	
	374 Drain Cleaning	
	6 Dog Stations	
	0 DOG Stations	
	34 SF 311 Outbound	
	-	
	34 SF 311 Outbound	

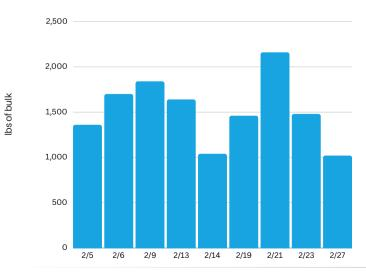



Cleaning — Coverage Map



13,700

Bulk garbage taken to the Recology Transfer Station







of cleaning tasks were created by SOMA West.

of tasks were inbound from SF311.

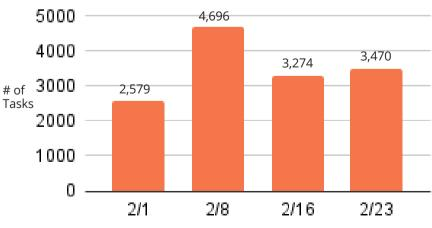
Task activity increased 1%

month-over-month from January 2024





February 2024 Weekly Task Count

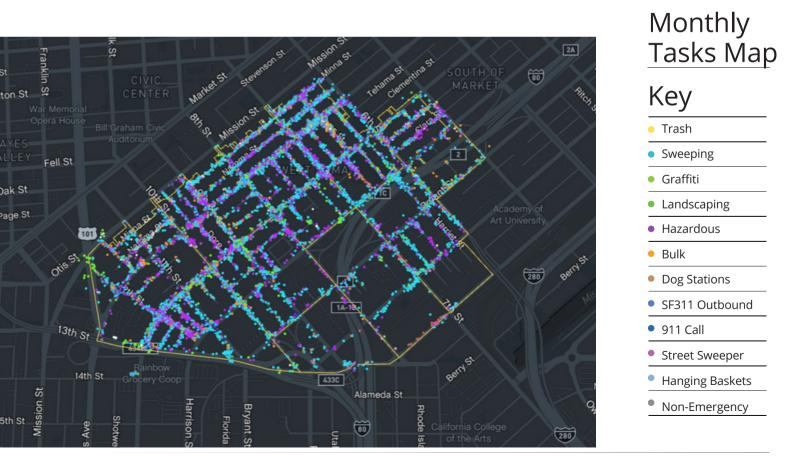


Employees of the Month



Deandre Barney & Dagoberto Cervantes

This month, we decided to award two employees of the month because these individuals went above and beyond their normal capacity to meet a huge challenge. In February, there was a massive graffiti "party" held in our neighborhood, and several blocks were covered. It took our painters, Dago and Deandre, days to catch up with the mess, but they handled it all in stride. We're grateful to them for their responsiveness and for the care they show towards the SOMA West neighborhood. You can take a look at some of the work they covered from that task. If you see them out in SOMA, make sure to say hello!



3-D Task Heatmap



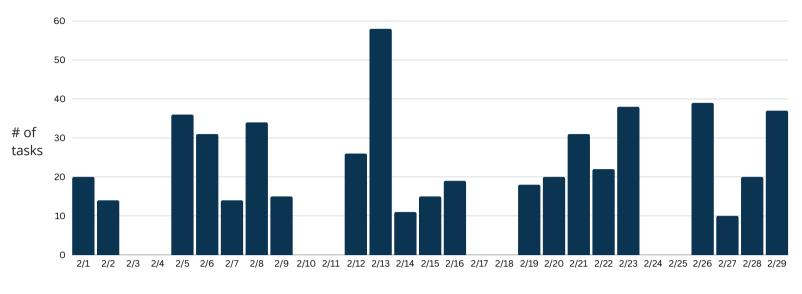
Streetvac Task Heat Map



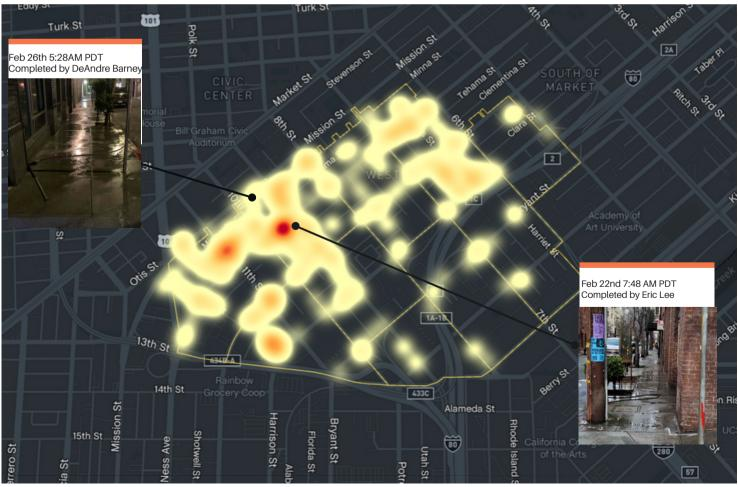
© Mapbox © OpenStreetMap

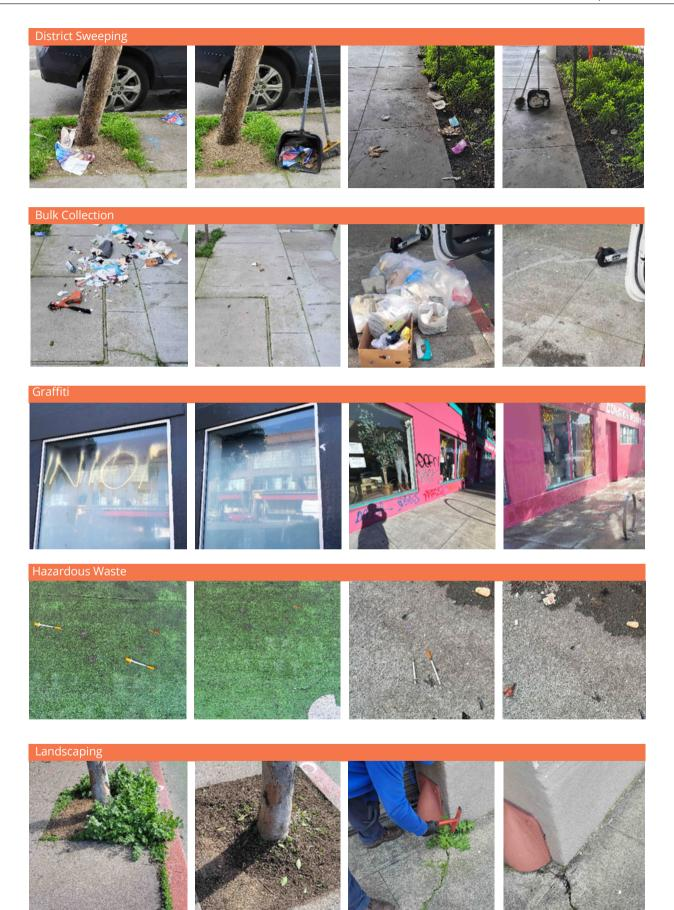
Cleaning - Power Washing

Total Power Washing Tasks Completed



Total Power Washing Tasks







Powered by Jia